ONLINE CONF User Guide

JSHILC 2025 Organization Committee

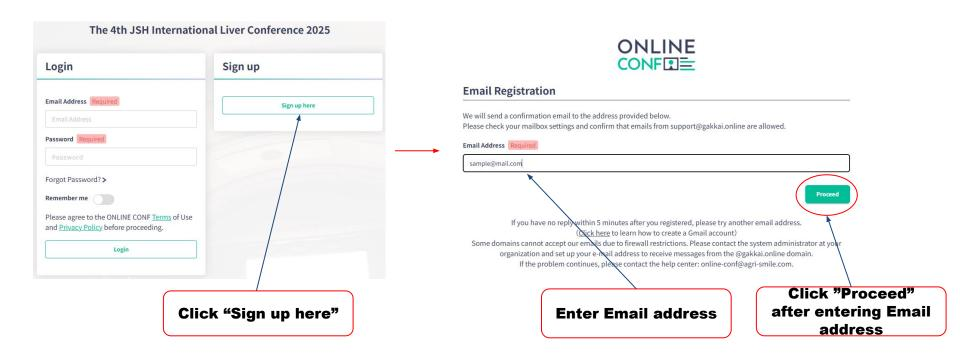
System Recuirements

- PC
 - Windows: Microsoft Edge (latest), Google Chrome (latest)
 - Mac: Safari (latest), Google Chrome (latest)
- Tablet
 - iOS 13 or later: Safari (latest)
 - Microsoft Edge (latest), Google Chrome (latest)
 - Google Chrome (latest)
- Smart phone
 - iOS 13 or later: Safari (latest)
 - Android: Google Chrome (latest)

^{*}Please update in advance.

1. User Registration -Sign up

Click "Sign up here", Then input your Email Address to the box and click "Proceed".



URL: https://jshilc2025.gakkai.online/

1. User Registration - Mail confirmation

Open the Email message from ONLINE-CONF Office (support@gakkai.online), click URL and proceed to User Registration.

**Please check your mailbox settings and confirm that an email from support@gakkai.online is allowed.

*If you use Gmail, please check if the Email message is sorted into the "Promotion" Tab.



Email Registration is Completed.



saito.shun3@his-world.com

Your registration is not yet complete.

Please check the email sent to you and complete the registration process within 24 hours.

If you cannot find the email, please review spam settings and try registering again

If you have no reply within 5 minutes after you registered, please try another email address.

(Click here to learn how to create a Gmail account)

Some domains cannot accept our emails due to firewall restrictions. Please contact the system administrator at your organization and set up your e-mail address to receive messages from the @gakkai.online domain.

If the problem continues, please contact the help center: online-conf@agri-smile.com.

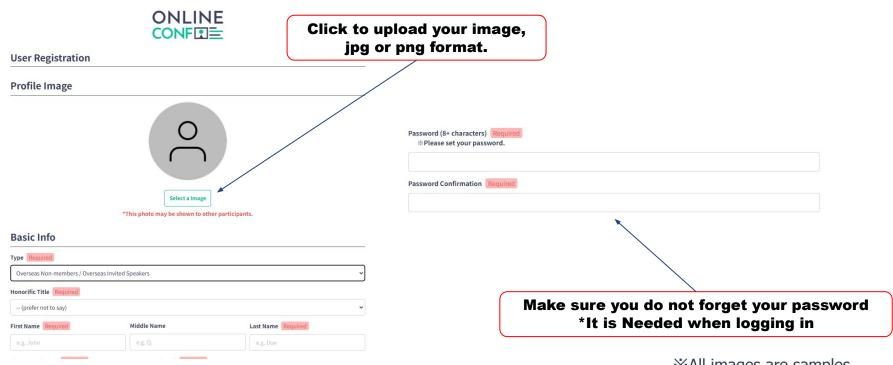
Back to Top



1. User Registration - Personal information

Start entering your Basic information and scroll down.

*You are able to edit information on your profile anytime until the conference finishes.



XAII images are samples.

1. User Registration - Affiliation

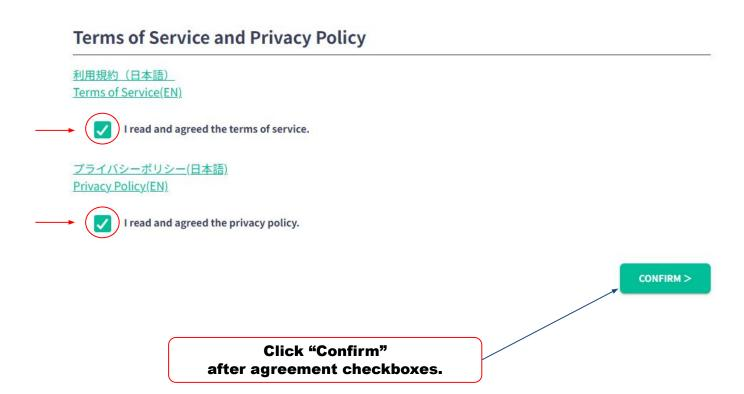
Enter information of affiliation and scroll down.

*You are able to edit information on your profile anytime until the conference finishes.



1. User Registration -Terms of Agreement

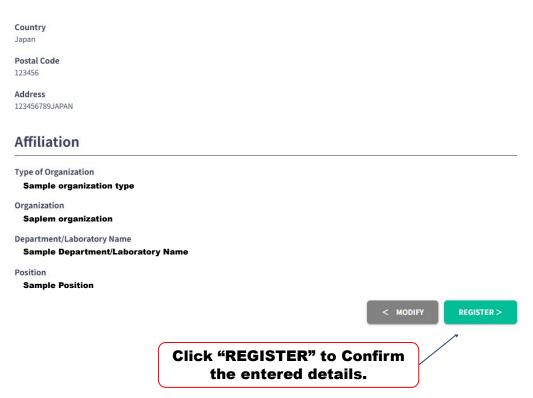
Once you have finished entering personal information, Agree to the "Terms of Service and Privacy Policy" Then, click "Confirm" and go on to the next page.



1. User Registration - Confirmation

Confirm what you have entered. Then click "REGISTER".

XYou are able to edit information on your profile anytime until the conference finishes



1. User Registration - Completion

After you finish User Registration, login and move on to Payment.



You have been successfully registered



Please check the confirmation email sent to your mailbox. If you cannot find the confirmation email, please try again.

Please re-register in case if this registration seems to be incomplete.

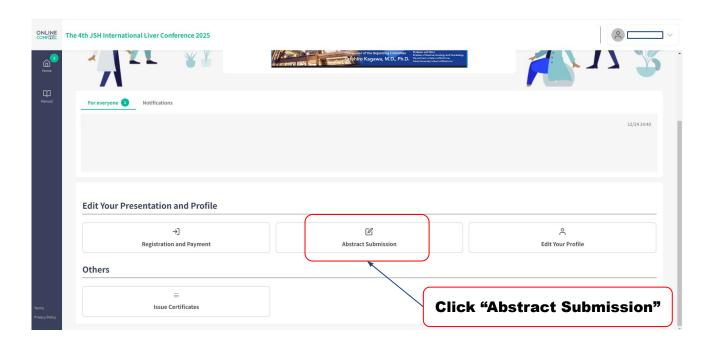


2. Abstract Submission

Presenters Only

Click "Absstract Submission".

Dashboard URL: https://jshilc2025.gakkai.online/dashboard

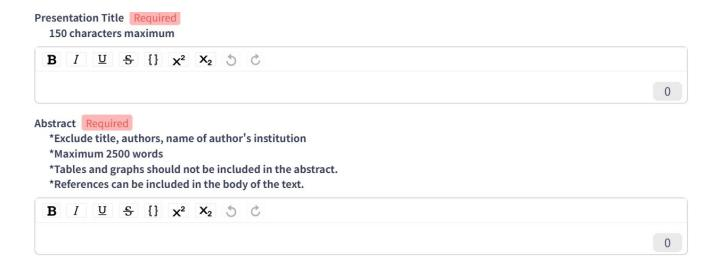


2. Abstract Submission ~New abstract~

Presenters Only

Enter "Presentation Title" and "Abstract" within the character limit.

*Please refer to the text above for details of the Abstract.

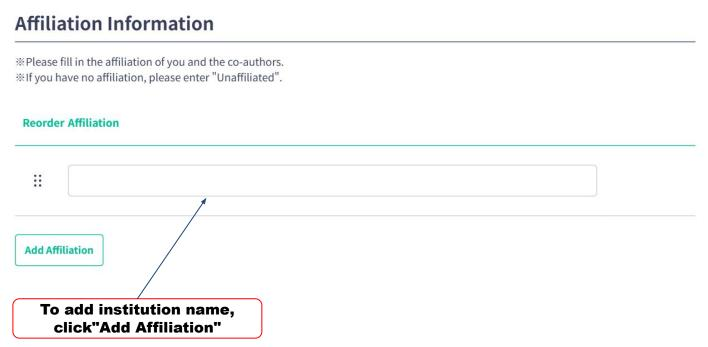


2. Abstract Submission ~Affiliation info~



Add Affiliation information.

*If you are affiliated to multiple institutions or if there are authors from different affiliations, click "Add Affiliation" to add.



2. Abstract Submission ~Author info~

Presenters Only

Click "Edit" to add an Author *To add a Co-Author, click "Add co-author".

Author Information Reorder Notation Affiliation Name Presenter Author 1 Edit Add co-author To edit, click here

※画像はイメージです。

2. Abstract Submission ~Author info #2~

First Assiles and Fally



Enter author's First Name and Last name. If He/She is a presenter, check "Presenter". Next, select Author's affiliation.

Please enter your middle	e name in the First Name field.
First Name This cannot be empty	Last Name This cannot be empty
Presenter	
Affiliation Select at least one	
test 1	
test 2	

Close

2. Abstract Submission ~Author info #3~

Presenters only

To add a Co-author, click "Add co-author". *Skip if unnecessary.

Author Information

Author illion				
Reorder Notation	Affiliation	Name	Presenter	
∷ Author 1				Edit
Add co-author				
add co-author, o	click here			

2. Abstract Submission ~Presentation info~



Select the preferred presentation style and Category (the categories are in alphabetical order)

Presentation Information	
Type of Presentation Required Note: Poster presentations will be held on-site only.	
O Poster Only	
Oral or Poster	
O Not applicable for guest speaker	
▲ ▼ Category (First Choice)	
Category	
select	~

2. Abstract Submission - Confirm Content

Presenters Only

Confirm what you have just entered. Then click "Save".

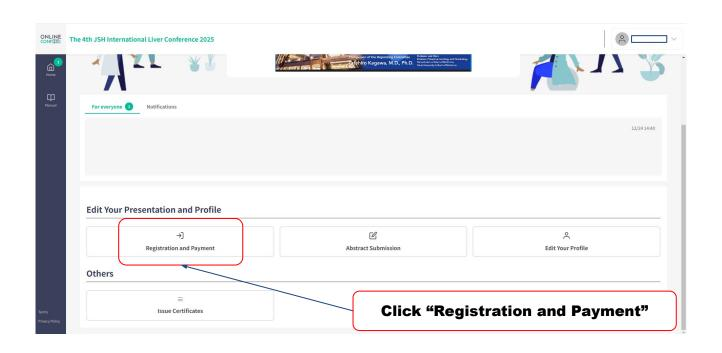
category Category	
keyword	
Autoimmune Liver Disease	
Presentation In	formation
Type of Presentation	
Poster Only	
COL/Conflict of	interest\ / Decease Ethics Agreement
cor (connuct or	interest) / Research Ethics Agreement
COI (Conflict of inter	
COI (Conflict of inter	
COI (Conflict of inter COI Applicable Not applicable	
COI (Conflict of inter COI Applicable Not applicable COI Application Form	
COI (Conflict of inter COI Applicable Not applicable COI Application Form	est)
COI (Conflict of inter COI Applicable Not applicable	est)
COI (Conflict of inter COI Applicable Not applicable COI Application Form Research Ethics Agre	est)
COI (Conflict of inter COI Applicable Not applicable COI Application Form Research Ethics Agre	est)
COI (Conflict of inter COI Applicable Not applicable COI Application Form Research Ethics Agre	est)

*The image is a sample.

3. Registration

Click "Registration and Payment".


Dashboard URL: https://jshilc2025.gakkai.online/dashboard



3. Registration

Select answers for each content and proceed to payment.

*Changes cannot be made after Proceeding to next page.



Select "Proceed to Payment"

ONLINE

Reception September 25,2024 Keio Plaza Hotel Tokyo O Yes: Attend O No: Not Attend 個人情報のスポンサーイベント共催企業への提供について Provision of personal information to co-sponsor companies 参加登録時に、個人情報のスポンサードイベント協賛企業へのご提供に同意いただいた場合、ご入力いただいた事項のうち 「氏名」・「勤務先」・「E-mail」がスポンサードイベント協賛企業へ提供され、当該企業の製品、サービス、イベントに関 するご案内、その他参加者にとって役立つと判断される情報の提供の目的のために使用されますこと予めご了承ください(参 加登録時に承諾された方に限ります)。スポンサードイベントの協賛企業の一覧については、参加登録画面にリンクを記載し ておりますのでご確認ください。 If you agree to provide your personal information to co-sponsor companies as your registration, your name, workplace, and email will be provided to them. Please understand that your information will be used for the following purposes, providing information regarding the company's products, services, events, and other information. Please check the link on the registration form for a list of co-sponsor companies. 個人情報の取扱いについて上記に同意する I agree to the above regarding the handling of personal information. 〈スポンサー企業一覧 List of sponsor companies〉

*The image is a sample.

4. Payment

Choose Credit Card Payment.

*Bank Transfer can only be selected who reside in Japan



